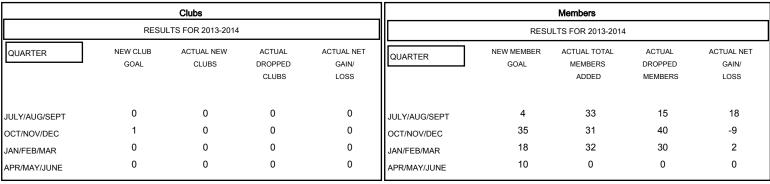


MONTHLY MEMBERSHIP PROGRESS REPORT

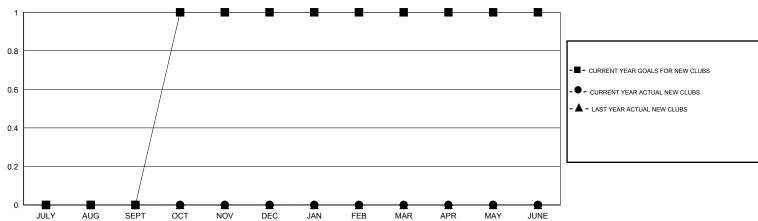
District 27 E2

Results as of: 3/31/2014

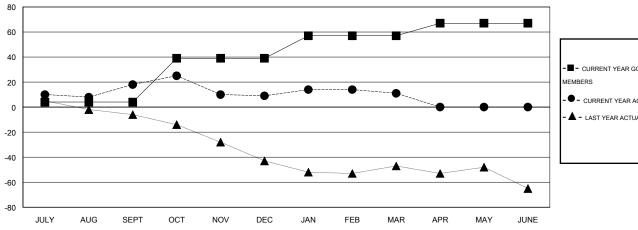
Gary Fry **LOCATION WISCONSIN** GMT CA 1



GOALS AND ACTUAL NEW CLUBS CUMULATIVE



GOALS AND ACTUAL MEMBERS CUMULATIVE



- CURRENT YEAR GOALS FOR NEW	
MEMBERS	

CURRENT YEAR ACTUAL MEMBERS

- LAST YEAR ACTUAL MEMBERS

DROPPED CLUBS: 0	
DROPPED MEMBERS	
DECEASED	15
CLUB CANCELLED	0
OTHER	70
TOTAL	85

28 CLUBS OF 48 ADDED 1 OR MORE NEW MEMBERS	GENDER DISTRIBU MALE FEMALE	1,459 (81.33%) 335 (18.67%)	
CLICK HERE FOR HEALTH ASSESSMENT DATA	FAMILY UNIT MEMBERS		220

HEAD OF HOUSEHOLD NON-HEAD OF HOUSEHOLD 110

110